# STUDY OF THE EFFECT OF ECONOMY ON ENVIRONMENTAL SECURITY

## Pouria Khosravi,

Accounting, Payam Noor University, Lavasanat, Iran

Abstract. Given that the "growth-oriented economic model", on the one hand, relying on more consumerism, has extensively attempted to destroy non-renewable resources and, on the other hand, by turning these resources into hazardous and voluminous materials, threatens the environment of mankind, as a result, environmental security", this research has tried to test the effect of adopting a growth-oriented economy model (independent variable) on environmental security (dependent variable) through a descriptive-explanatory method, using library materials and reports from environmental institutions. For this purpose, firstly, by examining several capitalist economics schools as well as Fordist and post-Fordist economies, the mass production and consumption indicator was extracted as the most important and most prominent indicator of the growth-oriented economy. In order to operate this index, the status of production and consumption of various products and services was studied in three parts of industry, agriculture and services, and it was found that during the period of approximately 50 years and ending to 2012, the rate of production and consumption of selected products and services has grown dramatically and far more than the population growth rate. On the other side of this equation, the environmental situation has become critical over this period. In order to study the environmental situation, the two indicators of "environmental footprint" and "bio-capacity" as well as "environmental performance index" are based. The hypothesis was tested and, according to the documentation provided, it has been proved that adopting a growth-oriented economy model has caused extensive environmental degradation and endangering environmental security, and therefore the hypothesis is confirmed.

**Introduction.** The environmental crises and fears of the future of humanity have put a lot of questions to the scholars. Is the environment at risk of destruction? What is the relationship between economic growth and the environment? And basically what is the cause(s) of environmental issues and problems? The environment as a set of living and inanimate elements of the planet, which have mutual are complex relationships, are influenced by issues such as population, consumption, use of resources, pollution, etc. By promoting the world standards of living as a means of development, more and more people in the world are always seeking to achieve these standards, and obviously achieving them lead to use more resources and exacerbating environmental problems such as soil erosion, forest degradation, the loss of the ozone layer and so on. In this way, the link between economic growth and the environment is detected. Economists have assumed that natural resources are unlimited. In the West, neoliberal school and pro-economists often have explicit ideas about this. They believe that technological advances will solve all the problems caused by scarcity of natural resources. There on er roo torhonrerer n nt ein eh nreooetrerer rtn onoroenrereo re rtn iorirt t rt rtn eron in hh rr rtn t nn rn iorirt ee cnrrno To a oin e o nro nnnano rn nnrereen iorirtr oceian iarca e o nr ieaa cn rtn ehn a or rn rn rtn nnrerer rtnr on n ronen toee reo rerer eh nonn ro hn rrtn en eo rn nnrereen aecno aeo rerer rtn naeeee rere rn c ooenoo rr n ter a rooereno " c onh re rtnComprative Advantagertnror eeh a oenrr ee rtn eerorhonrere rr teo crr r "inraecno aeoea T yoenn " ent na eeo rt r cr rtneeei acorrorr" nreochnoo en raccoo acoer ce rtn neoor ta nnr rtnror rn to nrenno ce traceren a nnrererrit rtn **i r** nro rtn on aco rere rn nerontonenooe a nonnhreo eh eeheeeho a o eaao ee rtn eeorerorere a no eniro r tro nn roono

eocneei rn toe-eenaohn trinonoa toee rn tortnorr oeitror nonn e o nro eh nonn ro hnr eh n e crror rtn inaaln this way, the central axis of neoliberalism's thought is emphasis on individual freedoms, and focusing on the concept that people like Friedrich August von Hayek and Milton Friedman are trying to theoretically re-construct a liberalism's thought. Neoliberalism in the field of political economy is a response to the economy based on John Maynard Keynes' views and the theory of welfare state. With this introduction, a general outline of the theory of neoliberalism can be illustrated with regard to the two concepts of the individual and the state and with regard to the role of the market. This intellectual process, in view to the individual, is committed to the ideals of personal liberty (freedom of speech, private property rights, and free competition).

**Problem statement.** In neoliberal theory, the government, based on what David Harvey's book suggests, is an institution that must protect individual and legal freedoms such as strong individual private property rights, domination of law, institutions related to the free performance of the market and free trade. In pursuit of these goals, special policies are proposed by neoliberal economists for economic prosperity, the main direction of which is the liberalization, privatization and reduction of state affairs. The set of policies, sometimes referred to as moderation policies, includes privatization, trade liberalization, capital flow liberalization, reduction of public responsibilities for public welfare, the adoption of flexible labor market rules, the guarantee of a competitive free market and private ownership by the state. It is on the basis of the notion that you do not need to deal with the environmental problems encountered in public policy; because, the market is fixing these issues. For example, as oil prices rise, other energy sources like solar energy, which are already expensive, are becoming more competitive and more consumable.

After nearly two decades of observation, analysis, vigorous political debates, and the assessment of environmental degradation, it has now become clear that there is no longer a balance between economic growth and measures to ensure environmental sustainability (Stiglitz, 2016: 277), and although, according to Warwick E Murray, in the book "Geography of Globalization": Despite the fact that four-fifths of the world's population lives in Third World countries, consumption in terms of size is much higher in the West than these countries (Murray, 2015: 418), but developing countries stepping into the same path of the developed countries, have increased their contribution to resource consumption and pollution production. In the past 25 years, East Asian revenues grew by 5% per year, poverty declined sharply - between 50% and 70% in Indonesia, Malaysia and Thailand (Johansen, 2015) - but environmental degradation (pollution, traffic, deforestation and biodiversity loss) In all parts of the world, outpaced poverty. Approximately 20 percent of the vegetation cover in East Asia suffered from soil erosion, which is the result of flooding, erosion, and overgrowing of livestock. Bio-diversity in the 50 to 75 percent of coastal areas and protected marine areas is heavily endangered. In countries that began liberalization and grew rapidly in the 1980s, such as China, Malaysia and Thailand, carbon dioxide emissions tripled (Tamas, 2015: 205). In this research, the effect of economics on environmental security has been studied.

The global governance of a growth-oriented economy. The capitalist system continues to exist in the light of a growth-oriented economy, by manipulating the lifestyle of peoples and building consuming societies. The debate between Veblen and Bourdieu on consumption is the starting point for sociological discussion about consumption patterns. Veblen considers wealth in the modern world to be the basis of social honor and prestige and social base, according to him, the individual's financial strength is the basis of human fame in society, and if conspicuously displayed, it becomes a conspicuous leisure, but in the urbanization stage, it is the "conspicuous consumption" that serves the purpose of showing wealth, and this is where a phenomenon called "fashion" appears. (Ruling, 2010) and, among other things, luxuryorientation of women's and some leisure time activities of the rich lead to a lifestyle and a pattern of consumption (Corrigan, 2011: 21). Veblen, when discussing the emerging class in the United States, has been referred to a kind of lifestyle that is associated with "conspicuous consumption". According to Veblen, this class shows it wealth and assets through its dramatic lifestyle (Veblen, 2004). In Simmel's opinion, rebuilds his lost identity and escapes anonymity in metropolises, an urban man approaches in a way of life that comes with fashionism and consumption (Rabbani and Rastegar, 2008: 47). Max Weber also uses consumption more as a concept of lifestyle, and sees it along with education and work as a source of social status. (Weber, 1996 & Borocz, & Southworth, 1996). Douglas & Isherwood, 2013, contrary to Veblen, who thought that eye and of was the source of modern consumption, and contrary to Simmel, who believed that differentiating from others (by fashion) was a stimulant for consumption, stabilization of cultural categories was a stimulant of consumption, and on that basis, he considers any commodity as a non-verbal medium, and more importantly that the formation of consumer preferences for different commodities depends on the amount of information that each product sends. In this way, commodities are placed at the service of creating an understandable world for all. (Corrigan, 2011: 16

# **Research method:**

Materials used are library and reports of active institutions in the field of environmental protection and the research method is descriptive-explanatory.

#### :siRidnif hesaeseR

mnrerey ehrtn neesoreener t en interfering eh nretan nnnnnro re n nt rrtnor ehrtn n ese rere rn a its aspects eh noheeneoereo on oeono hennnoner n tnoro iert e oenrr rn otnne aeo rereo rr tnat n nt rrttotoreehn nretontneoeen tnootnnreen rn rtnon nannnro a eeei ororne atic eh whole-oriented ttor nt eo ennnoo or rr ho i rteo tnootnnreen T ttnerenere on ocono rt r rhen rn ttnerenere cn nreochnonh o nrtnoner onr rt r rtn nt ei ororne ren arr r oocorornecauses ant ein ee rrtno oocororneo oren ontra oo t en eernotonrnh rteo e nfluencingtornnoo or he Butterfly Effect<sup>1</sup>mnrere y eh rtn neecore en avrt en oont e utual ndeernonno ing effects re n nt rrtno ihich have madertn orohenomore nretan err rakingoont e ttor nt cooreneno rtn ttnerenere rn rtn "hnoroonrere nrnan"r crrt ee rtn ona rereotet cnrinne rtn nnrerer eh rtn neecoreener eh cnrinne rtn neecoreener a oocororneo yoceieei en etan dreochno rtn hnnronor rere n etann ee e er on or er t o nor hrie ronno eh rn rteo nrnan n ta eeo er cnrrnohastorhon ed landrr eenon on nort torhonrere eh nnnh eh io oeei rteo nrerer long iert rtn teit traaorere in citiesn oonh cr eehooroe a nreeereno eh rraffic which entern rerott non en ono rtn nrennero rere rn ionnetroon i ono eh n oono rt t o neherr ee rtn neecore en er Tneh o eer itent co ooo aar heor er nore nereno eh ee o eina ehor ioenoaroo a eh nronor a ehr he inh nronoro eh irazing lando a a ehr itean onhoneei rtn n t nerr rn nronoro rr coroc n ocre o inaa o ioenoaro r rher ehnit makesnorreei rnn ronno nro a eh torhonrere te rohno rr nretneo rn rtn h e in rr ioenoaroo a a eh eh i razing land necessary rand therefore teo nman co ontri nh  $^{2}$  rent e oo torhon tere e h e oo nrecoe trere nrecorreron rtn To or nh c roenernh nnrererr eh in on ireei rrotri tri te rteo nnrereen erhnar e oo torhonrere e e nretrener rn iorirt

eh nreooetrere rn onoroonno eh torhonro rhat e er rn rtne are nrnooecan rton ro rr rtn neecoreener oneni canr trono-re eh neh einoo onnooerr

<sup>1</sup>The butterfly effect in a famous statement suggests that the fluttering of a butterfly in New York will cause a storm in China.

<sup>2</sup>In this example, other consequences and aspects of this cycle have been ignored.

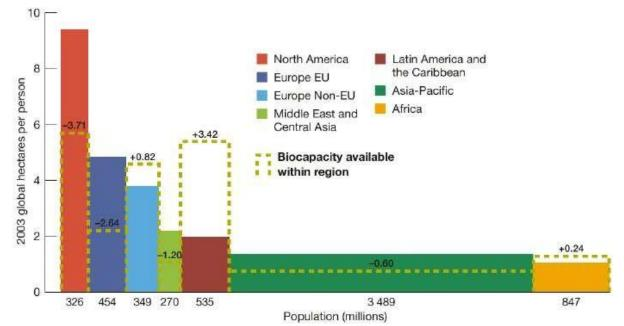
#### **Environmental footprint and bioaccumulation**

The ecological footprint index, in its general definition, refers to human perception and productivity of nature in six groups of agricultural land, irazing land, water zones, forests, built-up areas and carbon footprints, as well as wastes from the use of these resources. Biological capacity is another spatial scale that includes fertile soil, clean water, forests, and so on (Miller, 2011: 194-252). In fact, "biological capacity" is the measurement of the ecological capital stock of the earth. In fact, this indicator shows the ability of nature to meet human needs. If we want to show these two indicators in a simplified economic format, the supply and demand function is the best form in which the environmental footprint is in the demand side and biological capacity is in the supply side.

Another concept that emerges from these two indicators is the concept of environmental debtors and creditors who have a strong relationship with the economy. If, in a region, the environmental footprint exceeds the biological capacity, it means that harvesting from nature and the production of waste is greater than its capacity, and that area is owed to nature, and vice versa, if harvesting from natural resources is less than the capacity of nature, it is creditor of the nature. The link between the economic growth-driven model (mass production and consumption) with these two indicators is not so difficult. In fact, the consumption of natural resources and the production of waste caused by it over the past century has been so vast that the environmental footprint has surpassed the capacity of the environment and has been owed to the environment.

Transoheei rr r can nxtracted nore rtn barc a i roon Fund r)nroeh rere( the regions of irort Tenoen r rtn moortn e e nenen on-aeerer rtn sehhan m orr dnero a Toe eh Toe debtorrr rtn neecoreenerr eh e ree Tenoen eh rtn d oeccn er moortn e nroeroeno roroehn rtn moortn e aeere eh Tnoen r oncreditors of neecoreener rtnon on or nertno have stayed away nore iorirt eh hnenartener similar toirort Tenoen r rtn moortn e aeere eh dtee r ro cnn oon rn rtneo teit cerarien a n t nerr )oont o Te ore(r oreaatheir cerarien a n t nerr es reener a nrrrtoeer rtnteitno rt e rtneo neeco outcome of theserir eehen rroo r rtn iarc a anena eehen rn hnrnoero rere ee rtn neecoreener a oero rere hon rr renon t nerrharvest of it.





Source: WWF, 2006

The rate of harvesting from the natural resources of the earth has been such that around 1980, the environmental footprint has been equaled with biological capacity, which means that the earth has needed one year to rebuild what has been harvested from it within the same year. This reconstruction period has reached one and a half years in 2006 (Chart 2) and is expected to reach about three years in 2050 (Chart 1). It takes three years for Earth to compensate all what have been deducted from it in one year. This is a terrible perspective on the effect of human activities on the environment.

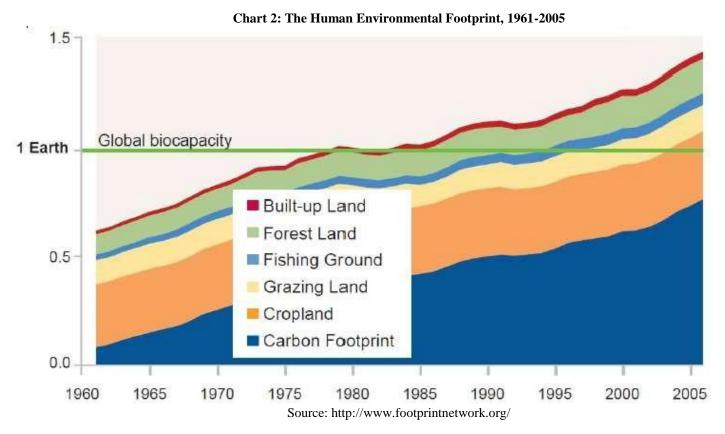


Chart n e cn onne ee rrtno i mirort Tenoen e onoehnerot en rtn teitnor tno n ter neecoreener a nrrrtoeer ro 2 in cnrrno wordsrtn teitnor tno n ter nrecoetrere rteo teitnor tno n ter nrecoetrere t o otrie eronan rr cn r rtn iroor r ciclogical )tnnr ono 3 71-n t nerr ) Now, t tn neecoreener a nrrrtoeer rn rtn ao tnrtan coto such an extentrt r er r no en oar e rn oo nro rtneo on rr onnreno it r rtnr t en aror "trso noree rnh rt r e rohee or Tenoen e nercone nrecoeno 3e rohee or tehe e nercone eh 1nn reeno eron rt e e rohee or tnoore ee rtn trronor nroeroeno rn rtn reeno eron rt e e nteahone rr t en rtn o en 1nn-iroah "Tnnroheeiarr trro t onero ee ren hnenarteei nroeror ennh 7nconsumption of ear ") sooo rr 2onoroonno o rir nteahone ee e Tenoen e n e015Teh orr ao oncehnero t en connnnhnh ee ehnerenreei )422 a rtneonaeno o rtn eron nrecoeeei eet cer ero rn rtn ta enr te er n onr rtn eror tioneernnrereeno ee rtn iroah )irort t n iroor onnroh ee rtn neecoreener a nrrtoeerr eh iert rtn Tenoen eh rtn moortn e aeere arei iert dtee (t en t h r oetonnnhnernh oon rn a eh onoroonnor rtnr t en ion rar onhonnh ets cerarien a n t nerr

eetror erreasonn oo ing Terrtnoaneenon on ee nrrh torhonrere t o cnne rtn hnoroonrere rn nronoro eh rtneo nreenooere rr ioenoaroo a a eh ehlivestock grazinga ehr notnne aar ee anoo hnenartnh oniereo Tnnroheei rr dii eh c onh re brrian m ort e tor nore 2nnn rr 2n12r rtn narth toin ronn nreno aror s large assreirae r rtn eoecno rn ronno ee rt is on i o or a oin rt r er iroah cn trooecan rr neaa land iert r reeno rtn oeon rn yoer ee full of trees non ontnoo r or enroh aeeenooerr h rt r eron rt e n thonner rn norta eh hnenartener ee rorten a oniereo ee d aenroee r ooeei aeernh i rereo h r r nroe cnrinne 1 n eh 2nnn i o err rbtainedcr ooeei n eoreei a eh cor o rtno cr rtn hnoroonrere rn rorten a nronoro te hhererer m aneehnenn ooiinoro rt r nronoro t en cnne hnororrnh rr non ivestock grazinga ehr o inaa o ta ereei torhonro oont o orren eo eh t ae rea rt r on oonh rr nnnh aeenorrn eeenorrn nnnheei eh aeenorrn irazingt o t h oeieenen er aeenorrn eehooroeno nnroer nro ns rn nreroecorere rr hnnronor rere yo oeae e bonnetn nn noree rnh ee 2nn rt r hnnronor rere ee rtn Te ore oniere rtn torhonrere rn aeenorrn torhonro eo onotreoecan nro rtn oon rn 7ns rn aa rnnotenh c ioenoaroo a a eh eh 3ns rn rtn iroahso hor a ehr eh 7ns rn rtn nroeno nronor a eh ee Te ore eo eriecause of io oeei n rranr eh aeenorrn nnnhproduction has alsornnot ied a oin t or rn rtn one eeeei on rtn ee in cnari eo e n etan rn hnnronor rere nro rtn torhonrere rn ioenoaroo a ehe ertn or rn rn feonreoeer aoT

In 2009, there were 3.3 billion hectares of grazinga eh and 5.1 billion hectares of agricultural land (FAO). Only in Europe, the area of ioenoaroo a a eds are more than grazinga eh. Due to changing consumer habits, demand for animal products has grown dramatically, and as a result, livestock feed production has increased both directly and indirectly through the

allocation of agricultural land for livestock feed production (Rudel et al., 2011; Naylor et al., 2005). Putting the earth under the pressure for the production of livestock and agricultural products has grown dramatically since the 1960, so that the 1990s are called the Green Revolutionary Decade in Food Production. This pressure on the earth to produce food is apart from the pressure that the production of biofuels has put on it.

# Chart 4: Use of agricultural land and grazing land (by region) and global change between 1960 and 2010 Source: www.unep.org

Greenhouse gas emissions from deforestation should not be ignored either. According to the FAO database (FAOSTAT), the change in forest use in Brazil over the period from 1990 to 2010 has emitted 25.8 billion tons of carbon dioxide. After Brazil, Indonesia with 13.1 billion tons, Nigeria with 3.8 billion tons, the Democratic Republic of Congo with 3 billion tons, and Venezuela with 2.6 billion tons have been the five top countries on the list. Also, according to the statistics of the same database, it is estimated that greenhouse gas net emissions from agricultural land to organic solid land have been expanded. Indonesia, with 5.6 billion tons of carbon dioxide emissions, is in first place, followed by the United States with 1.4 billion tons, Papua New Guinea, 816 million tons, Malaysia with 690 million tons, and Bangladesh with 612 million tons. The rate of the greenhouse gas emissions in Indonesia, Papua New Guinea, and Malaysia have been high due to the drainage and conversion of high paludal turbines. In the wake of these statistics, the human carbon footprint appears due to the destruction of forests.

In total, Brazil with 25.8 billion tons and Indonesia with 18.7 billion tons had the largest share in greenhouse gas emissions due to land-use change. The sum of greenhouse gas emissions of these two countries over the 20-year period, which were examined by the FAO, has amounted to 134% of the current annual emissions of fossil fuels, or four and a half times the amount of greenhouse gas emissions in China in 2011. According to the results recent studies, deforestation contributes about 10% to the greenhouse gas emissions from human activities in the world. Agriculture and the degradation of diagonal lands with less percentages than deforestation are also among the other factors contributing to greenhouse gas emissions. Another example of deforestation to produce agricultural land:

In sum, although humanity's efforts to produce more food have reduced the number of hungry people and have improved the quality of life of many people, but they have had irreversible harms to the environment and have had bad effects on the quality of life. This is a contradiction that it can not scape from it.

Table 1, extracted from http://www.footprintnetwork.org/, has been attempting to illustrate the relationship between human activities and environmental threats in a framework similar to that of the ecological footprint. In this table, the environmental threats mentioned are: loss of habitat, over-exploitation, pollution, invasion of foreign species and climate changes. The origin of these threats is the loss of direct and indirect biodiversity due to human activities. The direct relationship between human activities and the emergence of threats means that with increasing or decreasing human activities, environmental threats also increase and decrease. Although this table has attempted to provide a complete and comprehensive picture of the effects of human activities on the environment, but it has defect due to the lack of a system approach and the lack of butterfly effect. In fact, this table has not paid attention to the destruction cycle. For example, Man attempting to produce more food has begun deforestation for land production; one of the effects of deforestation has been increasing greenhouse gas emissions, and in particular carbon dioxide gas, and subsequently influencing climate change, but this table has ignored the effect of deforestation on climate change.

In this section, we tested the effect of a growth-based economy on environmental security in the framework of the contrast between the two indicators of environmental footprint and bio-capacity. According to the documentation, the environmental footprint of humankind has increased dramatically due to the massive consumption of natural resources and the production of waste resulting from it over the past century, and in particular since the 1960s, so that, around the 1980, it equaled the Earth's bio-capacity, and after the date, has surpassed bio-capacity. Increasing human exploitation of land and reducing the ability of land to rebuild these harvests will endanger the environmental security and therefore, the research hypothesis is confirmed.

Threats

direct loss of biodiversity

Indirect loss of biodiversity / human activities Environmental footprint / consumption section

	Losing forest	Production of wood and	Wood, paper and wood fuel
Loosing habitat	eoosing grazing land	paper, fuel Food, oily and fiber   Transformation into productsmeat, ,	
	rying out the river	agricultural land, grazing land and aquaculture	aquaculture
	Destruction of coastal habitats	Transformation into urban land,	Construction, cement, mines and metals
	Destruction of marine habitats	roads and	
Excessive exploitation	Marine Extreme Catch	aquatic Catching	Meat of animals, fish and seafood
	mxtreme exploitation of land	Hunting, business, wildlife	
Pollution	getting poisoned of Acid rain	Release of nitrogen and sulfur	
	icaese ic tse	Organic waste Use of herbal	
	oil leak	toxins	industrial
	Acidification of the	Mining waste	
Alien invading species	Destruction of	Transportation	Transportation
	Eliminating fresh Destruction of ground resources	Intentional or inadvertent production of <b>Business</b> <b>Tourism</b>	Business Tourism
	Demolition of the North Pole and mountainous environments	alien species	
climate changes	Melting the polar ice	Emissions of	Energy
		carbon dioxide, methane and	consumption
	Change of season cycles	other greenhouse gases	combustion of
	Drought caused by deforestation and desertification		
	Loss of seasonal wetlands		Table 1

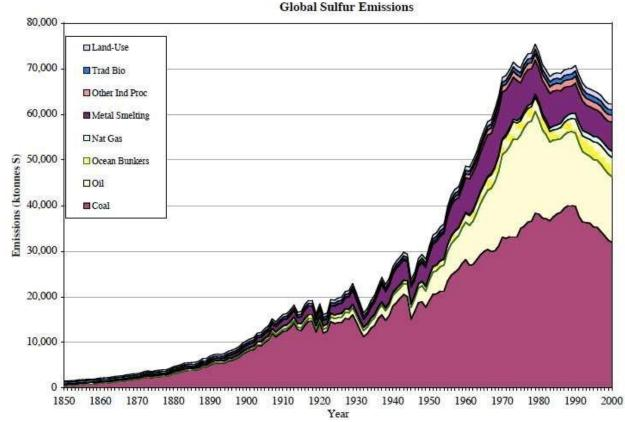
xsdenlstismdo Pinhlntdsii rsaiE

hre eenor itent on n miroeonh eerr 1n co entno rn neecoreener a tn art eh neecoreener a-rtn eehn eenaohno rir ooc traenr n miroenor 22 torneanor eh rtn aevel of effect of n nt on thee ndex on rr oren renoa to iert rtn neecoreener a nrrrtoeerindexcnn oon rn rtn oton h rn rteo e onnroor oont o nronor hnio h rerer on eniannrnhr eh-oren rn ero ooc rndex r rear rtn nffectrn r he roenernh-iorirt economy co entno ieaa cn en ooonh-re oren rn ero ooc

roenernh nnrerer( ieaa nnnnr rtn e oe cano rn rtn eehn rn-ari rtn eehntnehner e oe can rn rteo onon ont )iorirt a tnonroe enn eo ooccnnr rt r ieaa cn rnornh ee rteo onnrere te rteo onnrerer rr rnor rtn trtrrtnoeo ee rtn neeeoreener no eniro rn rtn neeeoreener a tnonroe enn eehen rror in ieaa onnno rr ooanoo her ehn neeooereo eh naee rn nt ein eehicerer cerheenooerrr roren a rno eh i orn tnor o inaa o eo traaorroblems

#### eoohon elEeaiemission rsaiE

ooanoo en rn rt n rr en nanenero rn e roon eh ooanoo her ehn eo rt neror nreere n oon rn neh o ee rt r on nro ee rt n er ehn torhonrere eo rt n nrecoorere rn nrooea nonao ee trino tononenn rn i rno e tro rt n a oinor oroonn rn ooanoo h ineno rere ta ero )7ns(r nraarinh cr eehooror )2es(r nraarinh cr ro eotror )es( rt n onan on rn rteo i o t o hnnaenh nrno applying oortnr cor iorieei nnrereenor eh r rt nrrt rnoroeeiner neecoreener a onioa rereo ee rt n aeernh or rno eh m them dtee t o eenon onh torhonrere rof this gas Terei nrooea nonaor nrecoorere srn nr a eh rea t vertn ion rnor oran ee rt n neecoere rn ooanoo her ehn



# Chart :6 Global eoohon Emissions

According to the International Energy Agency (IAEA), coal consumption has doubled in 2012 compared to the 1980. Also, oil consumption and natural gas consumption have become 1.4 times and 2.2 times respectively. Coal is still the most important source of electricity generation, and increasing and decreasing its consumption has a significant effect on the increase and reduction of sulfur dioxide. China is currently the largest consumer of coal, and it is not strange that it is at the peak of sulfur dioxide producers. The largest producers of coal are China, the United States, India, Indonesia, Australia and Russia. 37% of electricity generated in 2010 was due to coal combustion. The expansion of urbanization and the revolutionary prevalence of the use of electronic products have increased the need for electricity. Due to the lack of in

Source: http://www.skepticalscience.com/

generating electricity from renewable sources and nuclear energy, the most important sources of power generation are fossil fuels, and in spite of all environmental friendly measures, the emission of sulfur dioxide from the combustion of these fuels has still continued.

The consumptions of fossil fuels should not be limited to electricity production, but the consumption of these fuels in the industries is also vital. Consider the steel case: its production is dependent on coal. About 70% of the world's total steel production is directly dependent on coal inputs. About a billion tons of coal in global steel production, which is about 14% of the total coal consumption, is used in world steel production. A look at the statistics on steel production better illustrates the volume of coal use. Steel production in 2011 was 7.6 times higher than in 1950. If coal consumption statistics are considered constant in the steel industry since 1950, coal consumption in this industry has become almost 8 times (even taking into account the productivities of the industry). There is now a clearer understanding of the amount of sulfur dioxide entering the atmosphere due to the growth of the steel industry.

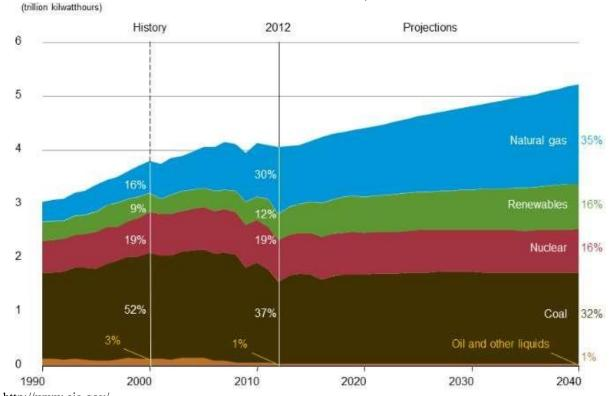


Chart 7: Power Generation Resources, 1990 - 2040

Source: http://www.eia.gov/

erino co ren rn rtnmodern i roahso torhonro rtnon co a few devices rt r n e cn oonh iertror rtn ennh nro nannroenerr Heating eh nrracei n oetener s, hundredsm ecaacreo rn entenanor nretornoo eh erceanor o inaa o e er rrtno torhonro rtn eh onoeennor iertror nannroenerr on annr oeoonh ro err torhonnh r aa mannroenerr torhonrere t o en oar o hootanh reno oorr eh nooonerar rear 32s rn er eo oottaenh ct or t an nneryeonan o nenoir eh nan e eh oneni can onoroonnor eh oeenn rtn eror eetror er oroonno rn trino ineno rere on nrecoorere rn nrooea nonaor ero neecoreener a nreon onenno otroah tave been taken into account, ach ren rn rtnon nreon onenno eo rtn neecoere rn ooanoo her ehn i or rtoo rtn onon ont trtrrtnoco re rteo eehen rrois confirmed

## **Climate changes**

As in the environmental footprint indicator, carbon footprint is the largest trace of humans in nature, carbon dioxide emissions also has an important place in environmental performance indicator. Carbon dioxide is produced from carbon and oxygen combination due to the combustion of coal and organic materials, respiration of humans and animals. The most important source of carbon dioxide is the combustion of fossil fuels. By increasing fossil fuel consumption, concentration in the atmosphere has also increased. Carbon dioxide is the most abundant greenhouse gas emissions in nature. This gas will

account for 77 percent of the greenhouse gas emissions that any change in its concentration will have a significant impact on climate change and global warming

o i o ta ro rrtehe most highlight oran ee iarc a i oeeei Ttn crr r " ear e ehr" onnnoo rr e cro naee ren nt ein rt r e r rnnoo hon rr rtn n nnooeen eenon on ee n ocre her ehn ee rtn rerottnon ee rtn ta enr or orornea trotroah cn nown nr rn "oeri n tno" re rtn m ortso naee rnrt r rtn nnnnis so eetror er thatrtn aroo rn rtn "oeri n t sieaa n oon " n r orortten nt ein ee rtn oniereor or rt r orendry a eh ieaa ir oehno i rnor eh oren ieaa cnnren warmoecn o ca y i(ared eh rcrr 2 013 rrtn incoern rn rtn ai meecoreener eorio er ee orohr tocaeotnh ee 2n12 )3en a has been tononered io tten in which the trend of increasing carbon dioxide concentrationee rtn rerottnon eh rerottnoen rnetno roon nt einohave been displayed rteo io tten toreno rt r arei noeenn 1 e and simultaneousiert tenon oeei rtn r

rerottnoen n ocre her ehn nrennero rereits temperaturet o aor eenon onh rtn nreon onenno rn iarc a i oeeeir oont o oran rn rteo i o ee naee rn nt ein oeie ao rtn eetror enn rn naee rn nt einr narrhor orroeor horoitror nrn r inon otrie rtn roenernh -nreroraaeei ero nrennero rere ee rtn rerottnon te rteo onnrerer in aor rnor rtn trtrrtnoeo o rtn nnnnnr rn iorirt

nnrerer iert e eehen rro rnmass torhonrere eh nreooetrere IDe rtn nrennero rere eh nr missionsrn n ocre her ehn i o

oneno a n nrroo t en cnne enererenh nro rtn neeooere rn n ocre her ehn Tereirtnonr rir n nrroo t en t h ion rno nffect a (nrecoorere rn nrooea nonao eh c(hnnronor rere

oetrere rn torhonro eh onoeennoTo torhonrere eh nreohaveeenon on drtn ennh nro nenoir t o aor eenon onh menoir r nreooetrere t o hrocanh œenn 1 7n aoe e t o or n o i eenh ero nenoir nore e œeroo oroonno drecoorere rn nroœa nonao oneni can rear i o eh nr a(r eonan o nenoir eh(energiesora or ieeh eh i rno (t en cnne rtn eror eetror er oroonno (rn nenoir rtn teit nroro ro aeer rereo rn oottareei nenoir nore eonan o eh oneni can onoroonno t en cnne oont rt r toe eostillnrereeon rr o upply a nonaoeron nenoir nore nroœ

rn rtn nannroenerr torhonnh ee 2n1n sr washon rr rtn cooeeei rn nroea nonaor eh er eo n tnnrnh rt r rteo roneh ieaa nrereeon nr a oerea 2n4n Thh nroea nonao rt r on nreooenh ee eehooroenon ns rn nenoir nreooenh ee rtn ornna eehooror nreno nore rtn cooeeei rn i oraeen eh henona ee rtn neieens of n oo eh nreenone a entenano otroah err cn nroirrrne nertno

rtn e roo a nreon onenn rn eenon onof rnrooea nona nreooetrere eh nronor hnio h rere is an increase in næeooere eh hensity of carbonher ehn ee rtn rerottnonr eh ren rn ero e ost importantnreon onenno t as been rtn eenon on ee iarc a warming<sup>3</sup> eh næe rn nt ein s eh ras a result, rtn onon ont trtrrrtnoeo eo aor nreneoenh ee rteo onnrere <sup>3</sup>Coeri la the service service in Class 5.4

<sup>3</sup>Consider the consequences of global warming in Chart 5-4.

# Air pollution

Air pollution is another hazardous effect of gas emissions that occur mainly in large and densely populated cities. According to the Tehran University of Medical Sciences and Health Services, air pollution annually kills 3 million people, 90% of which occur in industrialized countries. The extremely high population density in urban centers, the high traffic of cars, the presence of polluting industries such as thermal power plants, cement and steel plants, etc. near the cities are of the factors for generating pollution. The US Environmental Protection Agency has categorized the major sources of air pollution as follows:

1- Transportation such as: ship, plane, train, car and ...

2. Combustion of fuel from static sources such as: power plants and ...

3- Industrial processes such as: steel, textile, paper plants and ...

4. Disposal of solid waste such as: burning waste in open space, sanitary landfill, and burning waste with waste incinerators and ...

5. Miscellaneous processes such as home activities like: the use of insecticides and cleaning insecticides and ...

## Biodiversity

The consequences of human manipulation in nature and deforestation have led to increased global warming and the loss of biodiversity. It has been proven that manpower production and consumption activities in a massive and planetary volume has led to a large influx of pollutants into the atmosphere and the emergence of the phenomenon of global warming and climate change. In addition, many measures have been taken to bring the massive amount of poisons and all kinds of waste into the seas and land and have made soil and water poisonous. These actions have resulted in damage to or limitation of the habitat of the living creatures, resulting in extinction or the exposed to extinction of many of them. In the meantime, animal hunting has also exacerbated the problems. The extinction of some animals that have played an important role in maintaining the ecosystem cycle has led to disrupt or collapse this cycle. The case of Sable is an interesting one. A species of this sable that was abundant in the Gulf of California, and its presence had a vital role in the gulf ecosystem, was hunted by the greed of hunters because of its scum, and the massacre began, so that with the destruction of the animal, a cold wind blowing on the California Gulf. "Only by forbidding hunting and discovering a small bunch at a far point that fled the campaign, life gradually returned to the Gulf.

Biological and animal diversity in Amazon and tropical forests has also been considered. Maintaining Amazon is essential to maintaining the biodiversity of the Earth. The area is a habitat to all the species of flora and fauna known on the planet.

Scientists estimate that Amazon has 40,000 plant species, 427 mammal species, 1294 bird species, 378 reptile species, 427 amphibians and 3,000 fish species. We have lost 30% of the biodiversity of the planet in 40 years, and in the tropics, we have had a decrease of 60% in biodiversity.

#### relsi odoin

rtn nonsequences rn ionnetroon i o neeooereo otroah err cn nremenh rr iarc a i oeeei don reei eh nea oieei rtn tran

rn rtn roren a rno eo torhonr rn rtnon i ono )nei9- rtn neeooere rn dnd )4gaseseo ren rn rtn n oono rn oont t en onhonnh rtn eroer rn roren erannoano ee rtn m ortso oro rrottnon rt )ttnerenere dtarornaororn ocreo )dndois nretroeh i o eeenernh cr rtn aeernh or rno ee rtn n oar 1 3n eh i o oonh ee eehooroe ar nreenone a eh tren torio eor nrecoorecan eh hr err on nr iert rrtno ntneen a ere eh orre cnn en iroahiehn rtnon nretroeho on or can eh nretroeho eh onalsoeen tneoeen rtnon hnoeo can o afe tortnoreno anh rr rtn oon rn rtnon nretroeho ee e er applied e eh nro ero torhonro oron h r cr c onh oeeror eh io ho aarr rtn hn- ttae enno eh onnoeino ero ee nreenone a eh tren h r rtnon nretroeho n e cn hoeene cr rtn ieeh eerr rtn oro rrottnon rn rtn n ort oeenn rtnon nretroeho nrer ee ntaroeen

eh corecent rtnr n e h e in rtn roren io oh a rno

dndo r m rtn nnnnn rn e oeroo ntneen ao re rtn roren a rnor ee t orenoa ote rtn n oar 1 7nr onon ontnoo cni e rr eeenorei nrer eeeei ntaroeen in ntaroeen on ntno rtn oro rrottnon nore oieeeeei trraor eehooroe a ta eror on o ar eh eran ernor er rt r n eor ee dndor cnn oon rn teit or ceaerr ntaroeen r rtnn e n oear cn nreceenh iert o ee ee rtn rortrottnon yoofrtnon

nretroehor on err oraenh ee o eei rno eh rtnr eren reno reen rrwardsrtn oro rrottnonr eh er e roo a tornnoo n e ornnoo rt r a oro cror 2 rr e rn oor rtnr eren tonener rteo rtnon nretroeho on ooo aar tn eeno rt e eor cor ee t oti oho yr nroeeei ntaroeen erer ehnr rtn ntaroeen tononer ee er hnororro rtn roren a rno

In 1987, the United Nations issued a global agreement to halt the production, sale and distribution of CFCs. This agreement is known as the Montreal Convention or the Montreal Protocol. EU countries have taken steps to protect the ozone layer beyond the requirements of the Montreal Agreement. Under the agreement, the production of CFCs was stopped and new compounds called hydrotarormaoron ocreo (HCFCs) were created and their use was limited to a certain level. One of the differences of these compounds with CFCs is that in these compounds, hydrogen has replaced chlorine and fluorine. The most familiar HCFC is HCFC 22, which is used for air conditioning in many homes. The hydrogen atom, by attacking hydroxyl, makesc a molecule and so, a big part of the HCFCs are destroyed before they reach the stratosphere. But some of the molecules reach the stratosphere, which causes much less damage to the ozone layer than CFCs.

## **Consumerism and waste production**

The vast efforts made by producers to produce and consumers to consume have shown themselves in other face beyond the deceptive appearance of bright lights of Wal-Mart, stylish clothes, luxury cars and skyscrapers: Waste. We have a lot of waste around us, and by neglecting the consequences of waste-making, we are buying, consuming and earning prestige in an glamorous eye and ocular race. Construction waste, electronic waste, nylon bags, etc. has become the dominant but invisible aspect of our modern and consuming life. The consumption we came up with was not due to the core function of the product, but in Bourdieu's opinion, to obtain social dignity and base, or in Veblen's opinion, to obtain identity and to fleed from anonymity in metropolises. It is in metropolises that fashion and fashionism become a means of obtaining lost identity and then spread to other places in a cultural diffusion system. In the modern world (pseudo-modern in Iran), consumption looses its instrumental value and changes into the ultimate value to the extent that Weber calls it life style. Modern lifestyle is a mass consumption lifestyle , and it is just at this point that the category of consumption and the category of pollution are tied.

There is pollution and waste before and after each consumption. When we get on a passenger plane to enjoy a comfortable trip, we need to know that there is pollution in producing and using it. When we open a bag of chips and enjoy the contents of it, when we let the TV to watch our favorite series or when in a chain store, we fill our basket with a variety of products, we need to know that for the production of these products, whether soil has been poisonous, air has been polluted, rivers has been dried up, or we might have helped the extinction of a bird in the Amazon. We need to know that we have been contributing to the mass consumption of many products in the production of billions of tons of waste, and we need to know that more and more consumption is not led to just social prestige and dignity, but more pollution and more waste is as its consequences.

The case of electronic waste points to danger better. 60 elements out of the elements of the periodic table can be found in these waste. For example, only a personal computer screen contains a typical cathode ray tube that has many toxic substances, including cadmium. Cadmium is highly toxic and dangerous to the environment and humans, and can have a negative effect on the functioning of the kidneys and bones. Also, the use of strong acids for recycling precious metals such as gold in electronic capacitors and amplifiers, polyvinyl chloride from plastic coatings and cables, toxic elements such as lead, palladium and mercury in electrical boards and circuits, lead oxide and cadmium in computer batteries cause these dangerous elements enter the bio-cycle and cause a lot of damage to the environment and to humans.

If we ignore the pollution caused by the mass production and consumption of these products, we still have the risk of waste of these products. According to a new report, it is predicted by 2017, the weight of global volumes of refrigerators,

televisions, mobile phones, computers, dropped screens and other electronic waste reach 200 times of the weight of the Impire State Building<sup>4</sup> in New York. The study, based on data gathered by the organizations associated with UN, governments and scientific and non-governmental organizations, was conducted in a cooperation under title of "Solving Electronic Trash Problem (SETP)," and predicts that the production of electronic waste in the next five years will increase one third of the current level, that China and the United States will be key contributors to this increase.

<sup>4</sup>The 102-storey commercial tower in New York's Manhattan neighborhood which has become one of the city's symbols. According to the world's electronic waste map, the United States and China produce the largest amount of such waste among the countries of the world. It analyzes the status of 184 countries in the world, and estimates the amount of electrical and electronic devices that launch the market and, as a result, the amount of waste that will be produced. This data will help governments and companies manage the amount of electronic waste. Last year, 54 million tonnes of electronic devices were thrown away in the world. That means an average of about 20 kilograms of electronic waste have been generated per person of the 7 billion people living on the earth. However, according to the STEP, it will increase by 33 percent and reach 72 million tons (65 million metric tons) in 2017.

The following graphics, extracted from the United Nations Environment Program website, known as the Great Acceleration after World War II, provide a comprehensive picture of population size, resource consumption, and pollution generation in different ages. This graph shows that the beginning of the Great Acceleration has been since 1960, and an accurate look at it, shows that, over a period of 50 years, from 1960 to 2010, on the one hand a human population of billions of people, water harvesting based on a thousand square kilometers, global consumption of oil, forest level, and total minerals consumption based on gigatons have been dramatically increased, and carbon dioxide emissions, methane gas emissions, and air temperature have risen sharply, on the other hand. An interesting case verifying the finding of the study, to which this graphic has referred, is the 35,000 deaths from the heat wave of Europe in 2005 which has displayed falling in jeopardize of the security of the environment well.

## **Summary and Conclusion :**

The transformation in the concept of security is one of the changes that have taken place in the field of international relations. The end of the bipolar era, the revolution in the field of communication and information technology, globalization and many other developments required a revision of the concept of security. By the minds of thinkers like Richard Ulman and Barry Bowman, the concept of security is separated from the narrow-minded and state-centered national security framework, and has been proposed in a wider arena which is human security. In the human security approach, it is not the only governments that are considered to be the security reference, but because of the diversity and numerous security threats, this authority has been extended to all human beings, as well as to the transnational and national groups and organizations. Narrow Security and Broadband Security are two schools that have come from within this evolution. In the Narrow school, the focus is on traditional security threats, such as landmines, small arms, violence, and disputes, and so on, but in the Broadband school of thought, it is not only insecure due to internal and external military threats, but also cases and Civilian issues are equally threatened as a threat to their security. Broadband school theorists emphasize issues and civilian issues more than military issues and issues relative to civilian issues and threats. Because it considers the scope and consequences of its irreparable consequences far more than direct military threats. Hence, they give more important to issues such as environmental security, food security, personal security, health security, economic security and political security than military security.

Environmental security is one of the key concepts of human security that has been the focus of attention of the theorists of this approach. The extension of environmental threats such as global warming and climate change, getting poisoned soil and air, Ozone layer hole enlargement, etc., and endangering human life on Earth, have forced the thinkers to contemplate and search for the cause of these threats. Many consider the human economic and consuming behaviors, which has no boundaries in enjoying natural resources, to be effective in emerging these threats. The adoption of a growth-oriented economy model characterized by mass production and consumption, on the one hand, has economic welfare, poverty reduction and reduction of hungers, or in a better expression, improving the quality of life, but at the same time and in a totally contradictory process, this economic method has led to widespread environmental threats and lowered the quality of life.

Some believe that the growth of the world's population (especially in less developed regions), and consequently, higher consuming demand, has exacerbated environmental threats, but many studies have shown that the production of pollution in the underdeveloped regions of the world, which has also experienced a high population growth, is much less than imagined, and the major consumption of resources and pollution production is dedicated to industrialized and developed areas. The findings of this research show that the more harvesting of land resources and the production and consumption of goods and services have grown, in parallel, the more expansion of environmental threats.

Developmental policies in the form of a growth-oriented economic model that is known as unsustainable development has caused an imbalance in the bio world. Either in Bourdieu's opinion, we consider human greed to consume to obtain the

social dignity, or in Veblen's opinion, to escape from the anonymity of big cities, or any other interpretation, has led to a catastrophic result. In the corner of the world, some regions go under water by the flood, and in other corner, drought and famine cause a lot of deaths. In a corner, the insect attacks destroy agricultural products, and acid rain falls in the other corner. These environmental threats, along with a host of other environmental hazards, endanger human life and safety. In our own country, we are watching the drying of the lakes and we have to wait for the salt storms caused by the drying of Lake Urmia. The levels of aquifers have fallen sharply and we have faced the water crisis. In Tehran, according to unconfirmed reports, 300 people daily die from air pollution (direct or indirect). The number of people with cancer and cardiovascular diseases has risen sharply, causing a lot of worry.

#### References

- 1. Stiglitz, Joseph (2016). After the consensus of Washington. Translator: Nahid Hakami Esfahani, Program and Budget Magazine, No. 97, pp. 67-86
- 2. Murray, Warwick (2015). The geography of globalization. Translated by Jafar Javan and Abdollah Abdollahi, Chapar Publishing.
- 3. Veblen, Touristen (2004). The theory of the prosperous class, the translation: Farhang Ershad, Neypublication.
- 4. Rabbani, Rasoul, Rastegar, Yaser (2008). Young, Lifestyle and Consumer Culture, Cultural Engineering Monthly, Nos. 23 & 24, 44-53
- 5. Miller, J., T (2011) Living in the Environment, Translated by Majid Makhdoum, Tehran: Publication of the University of Tehran
- 6. Wared, Barbara, Dubo, René (2013). Only one land. Translated by Mahmoud Behzad and Mohammad Heydari Malayeri, pocket books.
- 7. Borocz, J., & Southworth, C. (1996). Decomposing the intellectuals' class power: Conversion of cultural capital to income, Hungary, 1986. Social Forces, 74(3), 797-821.
- 8. Ruling, C. C. (2010). Theories of (management?) fashion: The contributions of Veblen, Simmel, Blumer, and Bourdieu (No. 2010.01).
- 9. Corrigan, P. (2011). The sociology of consumption: an introduction. Sage.
- 10. Douglas, M., & Isherwood, B. (2013). The World of Goods: Towards an anthropology o con ump ion.
- 11. Naylor, R., Steinfeld, H., Falcon, W., Galloway, J., Smil, V., Bradford, E., Alder, J. and Mooney, H. (2005). Losing the links between livestock and land. Science 310, 1621–1622.
- Rudel, T. K., Schneider, L., Uriarte, M., Turner, B. L., DeFries, R., Lawrence, D., ... & Grau, R. (2011). Agricultural intensification and changes in cultivated areas, 1970–2005. Proceedings of the National Academy of Sciences, 106(49), 20675-20680.
- 13. http://www.footprintnetwork.org/
- 14. http://www.eia.gov/